
delmatic metro Dali microwave sensors



microwave sensors achieve energy-savings by relating lighting to occupation and the extent of daylight.

The **microwave sensors** provide motion detection within an extended area and incorporate a highly sensitive detector which emits low power microwave signals & measures the reflections as the signals bounce off moving objects.

The sensors connect to plug-in modules, daisy-chain on a common bus or connect direct to the Dali bus. For ease of installation, the sensor derives its power from the module or buswire to which it connects, avoiding the need to provide a 230V connection.



microwave presence detector

product ref: 165M1

The **microwave presence detector** achieves energy savings by relating lighting to occupation and switching lighting off in vacated areas.

The detector is software-configurable and may be set to **presence mode** (switching lights on when motion is sensed and off after the area is vacated) or **absence mode** (with lighting manually energised by a switch etc) and switched off once the area is vacated): the time-out is also software configurable with a default of fifteen minutes.

The microwave presence detector is supplied with interchangeable square and round clip-on fascias.

microwave multisensor

product ref: 166M1

The **microwave multisensor** provides enhanced energy-efficiency by combining infra-red presence / absence detection with daylight linking so lighting is related to both occupancy and daylight.

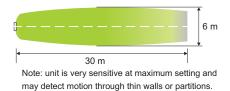
The multisensor operation is fully software-configurable including selection of presence or absence mode, time-out period & photocell sensitivity thresholds.

The multisensor also incorporates an infra-red receiver which receives switching and dimming commands from personal infra-red transmitters.

The microwave presence detector is supplied with interchangeable square and round clip-on fascias.

detection field

The sensor provides a linear detection field of 30 metres length by 6 metres width.



dimensions

Mounts to UK standard single-gang 40mm depth flush box (not supplied)

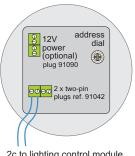
installation

The sensor should be wall mounted at a height of 1.2m to 1.5m. The sensor should not be located on a vibrating surface or within 1m of any lighting or ventilation equipment and should be sited as far away as possible from the surface of metal objects.

The sensor can connect to the local control bus from **Six Six** and **Twelve Twelve** hard-wired modules, or wire directly onto the Dali bus from **Dali Buswire & Dali Broadcast** modules.

wiring connections

The sensor obtains its power from the module to which it connects: if more than two microwave sensors are connected on a shared buswire, additional power must be provided using a 12V PSU wired to the sensor.



2c to lighting control module or shared/Dali bus



London, UK

+44 (0) 20 8987 5900 delmatic@delmatic.com **Dubai, UAE** +971 (0) 4 2566 722

sales@delmaticarabia.ae

Doha, Qatar

+974 4452 8226 sales@delmaticqatar.com

Riyadh, Saudi Arabia

+966 (0)1 211 8170 sales@delmaticsaudi.com